

THE TRACTION OF DOUBLE UNIFORM RAYLEIGH BEAMS SYSTEMS CLAMPED AT BOTH ENDS UNDER MOVING CONCENTRATED MASSES WITH CLASSICAL BOUNDRY CONDITION FOR MOVING MASS CASE



S. O. Ajibola

Department of Mathematics, National Open University of Nigeria sajibola@noun.edu.ng

Received: September 09, 2017 **Accepted:** October 14, 2017

Abstract:

This article is a continuation of my research work, here moving mass case of the dynamical system was considered. The dynamical problem is solved using Mindlin Goodman, (1950) Generalized Finite Integral Fourier, Laplace Integral transformations and then convolution theory. Using numerical example, various plots of the deflections for beams are presented and discussed for different values of axial force N, foundation moduli K and at fixed rotatory Inertial (r) and also for fixed axial force N and foundation moduli K but at various rotatory inertial (r) for moving mass.

Keywords: Double uniform Rayleigh beam, critical speed, time-dependent, resonance

Introduction

This research work is concerned with the calculation of the dynamic response of structural members carrying one or more traveling loads which is very important in Engineering and Applied Mathematics as applications relate, for example, to the analysis and design of highway and railway bridges, cable- railways and the like. Generally, emphasis is placed on the dynamics of the structural members rather than on that of the moving loads: moving mass and moving force models. Common examples of structural members include beams, plates, and shells while traveling loads include moving trains, trucks, cars, bicycles, cranes etc. A structural member may be elastic, inelastic or viscoelastic as such we have elastic structural members, inelastic structural members and viscoelastic structural configurations on which one or more loads may travel. Simple examples of these structural members are bridges, railroads, rails, decking slab, elevated roadways to moving vehicles, girders, belt-drive (carrying machine chains) and even floppy disks/cassette players' heads carrying tape. Pertinent to investigation in the field is the response of an elastic structure under the cases of moving concentrated loads with time dependent boundary conditions. Several other researchers have made tremendous feat in the study of dynamics of structures under moving loads. In all of these, considerations have been limited to cases involving homogeneous boundary conditions and no considerations have been given to the class of dynamical problems in which the boundaries are constrained to undergo displacements or tractions which vary with time. In such cases boundary conditions are no longer homogeneous and boundary conditions become non-classical.

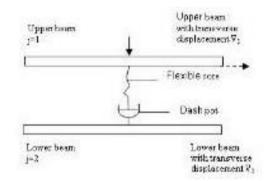
In many practical problems that concern the structural response to moving loads of elastic systems, the supports at the boundaries are not stationary but undergo different motions. Often the motions are in the form of lateral displacement, oscillations or tractions. As such, the boundary conditions are not homogeneous but are time dependent. These classes of non-classical boundary value problems are, in general, resistant to the classical methods of solving dynamical problems. In fact, it becomes more cumbersome, when the dynamical problems involve moving loads with or without consideration of the inertial effect of the moving loads is taken into consideration.

One of the earliest problems of this type was considered by Mindlin and Goodman (1950), who described a procedure for extending the method of separation of variables to the solution of Bernoulli – Euler beam vibration problems with time-dependent boundary conditions

Thus, this study concerns the response of double Rayleigh beams undergoing the actions of moving concentrated masses. Typical examples of time-dependent boundary conditions are used to illustrate the dynamical configurations. The solution technique employed is based on Mindlin and Goodman, (1950). Generalized Finite Integral Fourier, and Laplace Integral transformations then convolution theory. Finally, the analysis is illustrated by numerical examples.

Governing Equation

The structural model of an elastically connected double Rayleigh beam system under the action of a moving concentrated load P(x,t) is considered. The transverse displacement $U_j(x,t)$, j=1,2, of double uniform Rayleigh beam of Length L traversed by mass M traveling at a uniform velocity u, is governed by the fourth order partial differential equations.



$$\frac{EI\,\partial^4 U_1(x,t)}{\partial x^4} - \frac{N\partial^2 U_1(x,t)}{\partial x^2} + \frac{\mu\partial^2 U_1(x,t)}{\partial t^2} + KU_1(x,t) - \mu r^2 \frac{\partial^4 U_1(x,t)}{\partial x^2 \partial t^2} = P(x,t)$$

and

$$\frac{EI \partial^{4} U_{2}(x,t)}{\partial x^{4}} - \frac{N \partial^{2} U_{2}(x,t)}{\partial x^{2}} + \frac{\mu \partial^{2} U_{2}(x,t)}{\partial t^{2}} + KU_{2}(x,t) - \mu r^{2} \frac{\partial^{4} U_{2}(x,t)}{\partial x^{2} \partial t^{2}} = 0$$
(1.00)

Where: x is the spatial co-ordinate, t is the time, $U_j(x,t)$

is the transverse displacement, E is the Young Modulus, I is the moment of inertial, μ is the mass per unit length of the

beam, r is the radius of gyration, N is the axial force, K is the elastic foundation as EI is the flexural rigidity of the beam. For the problem under consideration, the moving load has mass that is commensurable with the mass of the beam. Consequently, the load inertia is not negligible but significantly affects the behavior of the dynamical system. In this case, load function P(x,t) takes the form.

$$P(x,t) = P_f(x,t) \left[1 - \frac{1}{g} \frac{d^2 U(x,t)}{dt^2} \right]$$
 (1.01)

Where the continuous moving force $P_f(x,t)$ acting on the

beam model is given by

$$P_f(x,t) = Mg\delta(x - f(t)) \quad (1.02)$$

And $\frac{d^2}{dt^2}$ is a convective acceleration operator defined as

becomes:

$$\frac{d^2}{dt^2} = \frac{\partial^2}{\partial t^2} + 2\frac{df(t)}{dt}\frac{\partial^2}{\partial x \partial t} + \left(\frac{df(t)}{dt}\right)^2 \frac{\partial^2}{\partial x^2} + \frac{d^2 f(t)}{dt^2} \frac{\partial}{\partial x}$$
(1.03)

In this work, the moving load is assumed to move with constant speed, consequently, equation (1.03) becomes.

$$\frac{d^2}{dt^2} = \frac{\partial^2}{\partial t^2} + \frac{2u\partial^2}{\partial x\partial t} + \frac{u^2\partial^2}{\partial x^2}$$
 (1.04)

Now, on substituting equations (1.01), (1.02) and (1.04) into (1.00) and assuming that the flexural rigidity EI, and mass per unit length μ , do not vary with position x along the span L, equation (1.00) becomes.

$$\begin{split} EI\frac{\partial^{4}U_{1}(x,t)}{\partial x^{4}} - \frac{N\partial^{2}U_{1}(x,t)}{\partial x^{4}} + \frac{\mu\partial^{2}U_{1}(x,t)}{\partial t^{2}} + KU_{1}(x,t) - \mu r^{2}\frac{\partial^{4}U_{1}(x,t)}{\partial x^{2}\partial t^{2}} \\ = Mg\delta(x - ut) \left[1 - \frac{1}{g} \left(\frac{\partial^{2}U_{1}(x,t)}{\partial t^{2}} + \frac{2u\partial^{2}U_{1}(x,t)}{\partial x\partial t} + \frac{u^{2}\partial^{2}U_{1}(x,t)}{\partial x^{2}} \right) \right] \end{split}$$
(1.05)

and

$$\frac{EI \partial^4 U_2(x,t)}{\partial x^4} - \frac{N \partial^2 U_2(x,t)}{\partial x^2} + \frac{\mu \partial^2 U_2(x,t)}{\partial t^2} +$$

$$KU_{2}(x,t) - \mu r^{2} \frac{\partial^{4}U_{2}(x,t)}{\partial x^{2} \partial t^{2}} = 0$$
 (1.06)

Equation (1.05) is for the upper beam while (1.06) is for the lower beam and the boundary conditions of these problems are taken to be time dependent. Thus, at each of the boundary points, there are two boundary conditions written as;

$$D_i[U(0,t)] = F_i(t)$$
 $i = 1, 2$ and $D_i[U(L,t)] = F_i(t)$ $i = 3, 4$ (1.07)

Where: D_i 's are linear homogeneous differential operators of order less than or equal to three.

The initial conditions of the motion at time t = 0 may in general be specified by two arbitrary functions thus:

$$U(x,0) = U_0(x)$$
 and $\frac{\partial U(x,0)}{\partial t} = \dot{U}_0(x)$ (1.08)

Operational Simplification of Equation

In this work, the analytical solution to the non-homogeneous initial boundary value problems (1.00) with non-homogeneous boundary conditions (1.07) and non-homogeneous initial conditions (1.08) is sought. To this end, an approach due to Mindlin and Goodman (1950) is extended to obtain a robust technique which is capable of solving this class of problems for all variants of support conditions.

First, an auxiliary variable z(x,t) in the form;

$$U_{j}(x,t) = Z_{j}(x,t) + \sum_{i=1}^{4} f_{i}(t)g_{i}(x), j = 1,2$$
 (1.09)

is introduced. Now, substituting equation (1.09) into (1.05) and (1.06) transforms the boundary-value-problem in terms of $U_j(x,t)$ into the boundary value problem in terms of $Z_j(x,t)$. The functions $g_i(x)$ are called the displacement influence functions while $f_i(t)$ are the pertinent displacements at the respective boundaries. The functions $g_i(x)$ are to be chosen so as to render the boundary conditions for the boundary value problems in $Z_j(x,t)$ homogeneous.

Thus, substituting (1.09) into equation (1.05) the upper beam, one obtains;

$$\frac{EI}{\mu} \frac{\partial^{4}}{\partial x^{4}} Z_{1}(x,t) - \frac{N}{\mu} \frac{\partial^{2}}{\partial x^{2}} Z_{1}(x,t) + \frac{\partial^{2}}{\partial t^{2}} Z_{1}(x,t) + \frac{K}{\mu} Z_{1}(x,t)
- \frac{r^{2}\partial^{4}}{\partial x^{2}\partial t^{2}} Z_{1}(x,t) + \frac{M}{\mu} \delta(x - ut) \left[\frac{\partial^{2}}{\partial t^{2}} Z_{1}(x,t) + \frac{2u\partial^{2}}{\partial x\partial t} Z_{1}(x,t) + \frac{u^{2}\partial^{2}}{\partial x^{2}} Z_{1}(x,t) \right]
= \frac{M}{\mu} g \delta(x - ut) - \frac{EI}{\mu} \sum_{i=1}^{4} f_{i}(t) g_{i}''(x) + \frac{N}{\mu} \sum_{i=1}^{4} f_{i}(t) g_{i}(x)
- \sum_{i=1}^{4} \ddot{f}_{i}(t) g_{i}(x) - \frac{K}{\mu} \sum_{i=1}^{4} f_{i}(t) g_{i}(x) + r^{2} \sum_{i=1}^{4} f_{i}'(t) g_{i}''(x)
+ \frac{M}{\mu} \delta(x - ut) \left[\sum_{i=1}^{4} \left(\ddot{f}_{i}(x) g_{i}(x) + 2u\dot{f}_{i}(x) g_{i}'(x) + u^{2} f_{i}(t) g_{i}''(x) \right) \right] (1.10a)$$

and substituting (1.09) into equation (1.07) the lower beam, one obtains:

$$\frac{EI}{\mu} \frac{\partial^{4}}{\partial x^{4}} Z_{2}(x,t) - \frac{N}{\mu} \frac{\partial^{2}}{\partial x^{2}} Z_{2}(x,t) + \frac{\partial^{2}}{\partial t^{2}} Z_{2}(x,t) + \frac{K}{\mu} Z_{2}(x,t) - \frac{r^{2} \partial^{4}}{\partial x^{2} \partial t^{2}} Z_{2}(x,t) + \sum_{i=1}^{4} \ddot{f}_{i}(t) g_{i}(x) - \frac{K}{\mu} \sum_{i=1}^{4} f_{i}(t) g_{i}(x) + r^{2} \sum_{i=1}^{4} f_{i}'(t) g_{i}''(x) = 0 \quad (1.10b)$$

Where: $dot(\cdot)$ represents the derivative with respect to time, while slash (') represents the derivative with respect to space coordinate.

Now the expression in equation (1.09) must satisfy the boundary conditions in equation (1.07); consequently, we have

$$D_i[Z(o,t)] + \sum_{j=1}^4 f_i(t)D_i[g_i(o)] = f_i(t), \quad i = 1,2.$$
 (1.11)

$$D_i[Z(L,t)] + \sum_{i=1}^{4} f_i(t)D_i[g_i(L)] = f_i(t),$$
 $i = 3,4.$ (1.12)

Substituting equation (1.09) into the initial equation (1.07) and (1.08) one obtains.

$$Z(x,o) = U(x,o) - \sum_{i=1}^{4} f_i(o)g_i(x)$$
 (1.13)

$$\frac{\partial}{\partial t} z(x, o) = \dot{U}_0(x) - \sum_{i=1}^4 \dot{f}_i(o) g_i(x)$$
 (1.14)

Solution Procedure

For slip damping to take place, both the upper and the lower beams must retain physical contact along the interface so as to remain as one structure. Thus, $Z_1(x,t) = Z_2(x,t) = Z(x,t)$ on adding the upper and the lower beams together, we have

$$2\left(\frac{EI}{\mu}\frac{\partial^{4}}{\partial x^{4}}Z(x,t) - \frac{N}{\mu}\frac{\partial^{2}}{\partial x^{2}}Z(x,t) + \frac{\partial^{2}}{\partial t^{2}}Z(x,t) + \frac{K}{\mu}Z(x,t) - \frac{r^{2}\partial^{4}}{\partial x^{2}\partial t^{2}}Z(x,t)\right) + \frac{M}{\mu}\delta(x-ut)\left[\frac{\partial^{2}}{\partial t^{2}}Z(x,t) + \frac{2u\partial^{2}}{\partial x\partial t}Z(x,t) + \frac{u^{2}\partial^{2}}{\partial x^{2}}Z(x,t)\right]$$

$$= \frac{M}{\mu}g\delta(x-ut) - \frac{2EI}{\mu}\sum_{i=1}^{4}f_{i}(t)g_{i}''(x) + \frac{2N}{\mu}\sum_{i=1}^{4}f_{i}(t)g_{i}(x)$$

$$2\left(-\sum_{i=1}^{4}\ddot{f}_{i}(t)g_{i}(x) - \frac{K}{\mu}\sum_{i=1}^{4}f_{i}(t)g_{i}(x) + r^{2}\sum_{i=1}^{4}f_{i}'(t)g_{i}''(x)\right)$$

$$+ \frac{M}{\mu}\delta(x-ut)\left[\sum_{i=1}^{4}\left(\ddot{f}_{i}(x)g_{i}(x) + 2u\dot{f}_{i}(x)g_{i}'(x) + u^{2}f_{i}(t)g_{i}''(x)\right)\right]$$
(1.15)

It is observed that the initial - boundary - value problem in equation (1.15) is a fourth order partial differential equation having some coefficients which are not only variable but are also singular. These coefficients are the Dirac delta functions which multiply each term of the convective acceleration operator associated with the inertia of the mass of the moving load. It is remarked at this juncture that this transformed equation is now amenable to the method of generalized finite integral transform used extensively in Oni (2009).

The Generalized Finite Integral Transform Method The generalized finite integral transform method is one of the best methods used in handling problems involving mechanical vibrations. This integral transform method is given by;

$$\overline{z}(m,t) = \int_{0}^{t} z(x,t)V_{m}(x)dx \qquad (1.16a)$$

With the inverse:

$$z(x,t) = \sum_{m=1}^{\infty} \frac{\mu}{V_m} \bar{z}(m,t) V_m(x)$$
 (1.16b)

Where:
$$\overline{V}_m = \int_a^l \mu V_m^2(x) dx$$
 (1.17)

V(x,t), is any function such that the pertinent boundary conditions are satisfied. An appropriate selection of functions for beam problems are beam mode shape. Thus the m^{th} normal mode of vibrations of a uniform beam given by

$$V_{m}(x) = Sin\frac{\lambda_{m}x}{L} + A_{m}Cos\frac{\lambda_{m}x}{L} + B_{m}Sinh\frac{\lambda_{m}x}{L} + C_{m}Cosh\frac{\lambda_{m}x}{L}$$
(1.18)

is chosen as a suitable kernel of the integral (1.16a) where λ_m is the mode frequency, A_m, B_m and C_m are constant. An important feature of the use of this kernel is that it makes the transformation suitable for all variants of the boundary conditions of the dynamical problems. The parameter λ_m, A_m, B_m and C_m are obtained when the equation (1.18) is substituted into the appropriate boundary conditions. By applying the generalized finite integral transform (1.16a) with the inverse (1.16b), hence, equation (1.15) takes the

$$\overline{Z}_{tt}(m,t) = B_1 Q_A(t) + B_2 Q_B(t) + B_3 Z(m,t) + B_1 Z(0,L,t) - r^2 Q_C(t) + Q_D(t) + Q_E(t) + Q_F(t)$$

$$PV_m(Ut) - \left[G_a(t) - G_b(t) + G_c(t) + G_d(t) + G_e(t) + G_f(t) + G_g(t) + G_h(t) \right]$$
(1.19)

where
$$B_{1} = \frac{2EI}{\mu}, \quad B_{2} = \frac{2N}{\mu}, \quad B_{3} = \frac{2K}{\mu}, \quad P = \frac{mg}{\mu}, \quad \text{and} \quad \varepsilon = \frac{M}{\mu L}$$

$$Q_{A}(t) = \int_{o}^{l} \frac{\partial^{4}}{\partial x^{4}} Z(x, t) V_{m}(x) dx \quad , \quad Q_{B}(t) = \int_{o}^{l} \frac{\partial^{2}}{\partial x^{2}} Z(x, t) V_{m}(x) dx$$

$$Q_{C}(t) = \int_{o}^{l} \frac{\partial^{4}}{\partial x^{2} \partial t^{2}} Z(x, t) V_{m}(x) dx \quad , \quad Q_{D}(t) = \int_{o}^{l} \frac{M}{\mu} \delta(x - ut) \frac{\partial^{2}}{\partial t^{2}} Z(x, t) V_{m}(x) dx$$

$$Q_{E}(t) = \int_{o}^{l} \frac{2MU}{\mu} \delta(x - ut) \frac{\partial^{2}}{\partial x \partial t} Z(x, t) V_{m}(x) dx \quad , \quad (1.21)$$

$$Z(0, L, t) = \left[V_{m}(x) \frac{\partial^{3}}{\partial x^{3}} Z(x, t) - V'_{m}(x) \frac{\partial^{2}}{\partial x^{2}} Z(x, t) + V''_{m}(x) \frac{\partial}{\partial x} Z(x, t) - V''_{m}(x) Z(x, t) \right]_{0}^{L} \quad (1.22)$$

$$G_{a}(t) = B_{1} \sum_{i=1}^{4} f_{i}(t) \int_{0}^{L} \left(\frac{d^{4}}{dx^{4}} g_{i}(x) \right) V_{m}(x) dx \quad , \quad G_{d}(t) = B_{2} \sum_{i=1}^{4} f_{i}(t) \int_{0}^{L} g_{i}(x) V_{m}(x) dx$$

$$G_{c}(t) = 2 \sum_{i=1}^{4} f_{i}^{c}(t) \int_{0}^{L} g_{i}(x) V_{m}(x) dx \quad , \quad G_{d}(t) = B_{3} \sum_{i=1}^{4} f_{i}^{c}(t) \int_{0}^{L} g_{i}(x) V_{m}(x) dx$$

$$G_{g}(t) = 2r^{2} \sum_{i=1}^{4} \ddot{f}_{i}(t) \int_{0}^{L} \left(\frac{d^{2}}{dx^{2}} g_{i}(x)\right) V_{m}(x) dx, G_{f}(t) = \frac{M}{\mu} \sum_{i=1}^{4} \ddot{f}_{i}(t) \int_{0}^{L} \delta(x - ut) g_{i}(x) V_{m}(x) dx$$

$$G_{g}(t) = \frac{2MU}{\mu} \sum_{i=1}^{4} \dot{f}_{i}(t) \int_{0}^{L} \delta(x - ut) g'_{i}(x) V_{m}(x) dx G_{h}(t) = \frac{MU^{2}}{\mu} \sum_{i=1}^{4} f_{i}(t) \int_{0}^{L} \delta(x - ut) g''_{i}(x) V_{m}(x) dx G_{h}(t)$$

$$(1.23)$$

It is well know that the natural mode in Equation (1.18) satisfies the homogeneous differential equation

$$EI\frac{d^{4}}{dx^{4}}V_{m}(x) - \mu\omega_{m}^{2}V_{m}(x) = 0$$
 (1.24)

for the Euler beam. The parameter (ω) is the natural circular frequency defined by

$$\omega_m^2 = \frac{\lambda^4}{L^4} \frac{EI}{\mu} \tag{1.25}$$

Equation (1.24) implies

$$EI\int_{0}^{L} \left(\frac{d^{4}}{dx^{4}}V_{m}(x)\right) Z(x,t)dx = \mu \omega_{m}^{2} \int_{0}^{L} V_{m}(x) Z(x,t)dx$$
 (1.26)

Thus, by (1.15)

$$Q_A(t) = \frac{\mu}{EI} \omega_m^2 \overline{Z}(m, t) \tag{1.27}$$

Since

Z(m,t) is just the coefficient of the generalized finite integral transform, equation (1.16b) yields

$$Z(x,t) = \sum_{k=0}^{\infty} \frac{\mu}{V_k} \overline{Z}(k,t) V_k(x)$$
(1.28)

Thus
$$\frac{\partial^2}{\partial x^2} Z_{tt}(x,t) = \sum_{k=1}^{\infty} \frac{\mu}{V_k} \overline{Z}(k,t) \frac{d^2}{dx^2} V_k(x)$$
 (1.29)

And the integral (1.21) can be written as

$$Q_c(t) = \sum_{k=1}^{\infty} \frac{\mu}{V_k} \overline{Z}_{tt}(x,t) \int_0^L \left(\frac{d^2}{dx^2} V_k(x)\right) V_m(x) dx$$
(1.30)

Now using the property of Dirac-Delta function as an even function, which can be expressed in Fourier cosine series namely

$$\delta(x - \mu t) = \frac{1}{L} + \frac{2}{L} \sum_{n=1}^{\infty} \cos \frac{n\pi \mu t}{L} \cos \frac{n\pi x}{L}$$
(1.31)

When use is made of equations (1.28) to (1.31), one obtains

$$Q_{d}(t) = \frac{M}{\mu L} \sum_{k=1}^{\infty} \frac{\mu}{V_{k}} \overline{Z}_{tt}(k, t) \left[\int_{0}^{L} V_{k}(x) V_{m}(x) dx + 2 \sum_{n=1}^{\infty} Cos \frac{n\pi ut}{L} \int_{0}^{L} Cos \frac{n\pi x}{L} V_{k}(x) V_{m}(x) dx \right]$$
(1.32)

Using similar argument in equations (1.21). It is straight forward to show that

$$Q_{e}(t) = \frac{2MU}{\mu L} \sum_{k=1}^{\infty} \overline{Z}_{t}(k,t) \left[\frac{\mu}{V_{k}} \int_{0}^{L} V_{k}'(x) V_{m}(x) dx + 2 \sum_{n=1}^{\infty} Cos \frac{n\pi ut}{L} \frac{\mu}{V_{k}} \int_{0}^{L} Cos \frac{n\pi x}{L} V_{k}'(x) V_{m}(x) dx \right]$$
 and

(1.33)

$$Q_{f}(t) = \frac{MU^{2}}{\mu L} \sum_{k=1}^{\infty} \overline{Z}(k,t) \left[\frac{\mu}{V_{k}} \int_{0}^{L} V_{k}(x) V_{m}(x) dx + 2 \sum_{n=1}^{\infty} Cos \frac{n\pi ut}{L} \frac{\mu}{V_{k}} \int_{0}^{L} Cos \frac{n\pi x}{L} V_{k}(x) V_{m}(x) dx \right]$$

Substituting equations (1.27) to (134), into (1.19), after simplifications and arrangements yields

$$\overline{Z}_{tt}(m,t) + \alpha_{m}^{2} \overline{Z}_{t}(m,t) - \frac{N}{\mu} \sum_{k=1}^{\infty} \overline{Z}(k,t) S_{1}^{*}(k,m) - r^{2} \sum_{k=1}^{\infty} \overline{Z}_{tt}(k,t) S_{1}^{*}(k,m) + \varepsilon \left[\sum_{k=1}^{\infty} \overline{Z}_{tt}(k,t) S_{2}^{*}(k,m) + 2 \sum_{k=1}^{\infty} \sum_{n=1}^{\infty} Cos \frac{n \pi u t}{L} \overline{Z}_{tt}(k,t) S_{2c}^{*}(k,m,n) + 2 u \sum_{k=1}^{\infty} \overline{Z}(k,t) S_{3}^{*}(k,m) \right]$$

$$+4u\sum_{k=1}^{\infty}\sum_{n=1}^{\infty}Cos\frac{n\pi ut}{L}\overline{Z}_{t}(k,t)S_{3c}^{*}(k,m,n) + u^{2}\sum_{k=1}^{\infty}\overline{Z}(k,t)S_{1}^{*}(k,m) +2u^{2}\sum_{k=1}^{\infty}\sum_{n=1}^{\infty}Cos\frac{n\pi ut}{L}\overline{Z}_{t}(k,t)S_{1c}^{*}(k,m,n) =P\left[Sin\frac{\lambda_{m}ut}{L} + A_{m}Cos\frac{\lambda_{m}ut}{L} + B_{m}Sinh\frac{\lambda_{m}ut}{L} + C_{m}Cosh\frac{\lambda_{m}ut}{L}\right] -\left[G_{a}(t) - G_{b}(t) + G_{c}(t) + G_{d}(t) - G_{e}(t) + G_{f}(t) + G_{g}(t) + G_{h}(t)\right]$$
(1.35)

where G_a, G_b, G_c G_h are as defined in equations (1.23),

$$\alpha_m^2 = \left(\omega_m^2 + \frac{k}{\mu}\right) \tag{1.36}$$

First, we shall obtain the particular functions $g_i(x)$, where i = 1,2,3,4 which ensure zeros of the right hand sides of the boundary conditions for a clamped-clamped beam. Going through the same process discussed in S.O Ajibola. (2014) one obtains

$$g_1(x) = 1 - 3\left(\frac{x}{L}\right)^2 + 2\left(\frac{x}{L}\right)^3$$
 and $g_3(x) = 3\left(\frac{x}{L}\right)^2 - 2\left(\frac{x}{L}\right)^3$, (1.37a)

$$g_2(x) = x - \frac{x^2}{L}$$
 and $g_4(x) = -\frac{x^2}{L} + \frac{x^3}{L^2}$ (1.37b)

It is only necessary to compute those of the $g_i(x)$ for which the corresponding $f_i(t)$ do not vanish. Thus, we need only $g_1(x)$ and $g_3(x)$ for our boundary displacement functions $f_1(t)$ and $f_3(t)$ as defined in J.A. Gbadeyan and O.O Agboola.(2012). Thus we can write

$$f_1 = BSin\Omega t$$
 and $f_3 = Ae^{-\beta t}Sin\Omega t$ (1.38)

Where A, B are amplitudes, Ω is frequency and β is parameter.

The initial conditions are, again

$$\overline{Z}(x,0) = 0$$
 and $\overline{Z}_t(x,0) = -\Omega$ (1.39)

which when transformed yield

$$\overline{Z}(m,0) = 0 \text{ and } \overline{Z}_{t}(m,0) = \eta_{2}$$

$$\tag{1.40}$$

where

$$\eta_2 = \eta_{or} \left[\left(1 - \cos \lambda_m \right) + B_m \left(\cosh \lambda_m - 1 \right) + A_m \sin \lambda_m + C_m \sinh \lambda_m \right]$$
(1.41)

and

$$\eta_{or} = -\frac{L\Omega}{\lambda_m} \tag{1.42}$$

In view of equations (1.37),(1.38) and (1.39); the transformed equation of our dynamical problem, reduces to

$$\overline{Z}_{tt}(m,t) + \left(\omega_{m}^{2} + \frac{k}{\mu}\right) \overline{Z}(m,t) - \frac{N}{\mu} \sum_{K=1}^{\infty} \overline{Z}(k,t) S_{1}^{*}(K,m) - r^{2} \sum_{K=1}^{\infty} \overline{Z}_{tt}(k,t) S_{1}^{*}(K,m) + \varepsilon \left\{ \sum_{K=1}^{\infty} \overline{Z}_{tt}(k,t) S_{2}^{*}(K,m) + 2 \sum_{k=1}^{\infty} \sum_{n=1}^{\infty} \cos \frac{n\pi u t}{L} \overline{Z}_{tt}(k,t) S_{2c}^{*}(k,m,n) + 2u \sum_{K=1}^{\infty} \overline{Z}(k,t) S_{3}^{*}(K,m) + 4u \sum_{k=1}^{\infty} \sum_{n=1}^{\infty} \cos \frac{n\pi u t}{L} \overline{Z}_{t}(k,t) S_{3c}^{*}(k,m,n) + u^{2} \sum_{K=1}^{\infty} \overline{Z}(k,t) S_{3}^{*}(K,m) + 2u^{2} \sum_{k=1}^{\infty} \sum_{n=1}^{\infty} \cos \frac{n\pi u t}{L} \overline{Z}_{t}(k,t) S_{1c}^{*}(k,m,n) \right\} \\
= P \left[Sin \frac{\lambda_{m} u t}{L} + A_{m} Cos \frac{\lambda_{m} u t}{L} + B_{m} Sinh \frac{\lambda_{m} u t}{L} + C_{m} Cosh \frac{\lambda_{m} u t}{L} \right]$$

$$-\left[\ddot{f}_{1}(t) H_{1} + \left(\ddot{f}_{3}(t) - \ddot{f}_{1}(t)\right) H_{9} + f_{1}(t) \frac{K}{\mu} H_{1} + \left(f_{3}(t) - f_{1}(t)\right) H_{10} + \left(\dot{f}_{3}(t) - \dot{f}_{1}(t)\right) \left(H_{13} + H_{14} \sum_{n=1}^{\nu} \cos \frac{n \nu t}{L}\right) + \left(f_{3}(t) - f_{1}(t)\right) \left(H_{15} + H_{16} \sum_{n=1}^{\nu} \cos \frac{n \nu t}{L}\right) \right\} \right]$$
(1.43)

Where

$$\varepsilon = \frac{M}{\mu L} \tag{1.44}$$

$$H_{1} = N_{1} - N_{3} + A_{m}(N_{2} - N_{4}) ; \quad H_{2} = N_{5} - N_{7} + A_{m}(N_{6} - N_{8})$$

$$H_{3} = N_{9} - N_{11} + A_{m}(N_{10} - N_{12}) ; \quad H_{4} = N_{13} - N_{15} + A_{m}(N_{14} - N_{16})$$

$$H_{5} = N_{17} - N_{19} + A_{m}(N_{18} - N_{20}) ; \quad H_{6} = N_{21} - N_{23} + A_{m}(N_{22} - N_{24})$$

$$H_{7} = N_{25} - N_{27} + A_{m}(N_{26} - N_{28}) ; \quad H_{8} = N_{29} - N_{31} + A_{m}(N_{30} - N_{32})$$

$$H_{9} = \left[\frac{3}{L^{2}}H_{3} - \frac{2}{L^{3}}H_{4} - \sigma^{2}\left(\frac{6}{L^{2}}H_{1} - \frac{12}{L^{3}}H_{2}\right)\right],$$

$$H_{10} = \left[\frac{K}{\mu}\left(\frac{3}{L^{2}}H_{3} - \frac{2}{L^{3}}H_{4}\right) - \frac{N}{\mu}\left(\frac{6}{L^{2}}H_{1} - \frac{12}{L^{3}}H_{2}\right)\right], \quad H_{11} = \frac{3}{L^{2}}H_{3} - \frac{2}{L^{3}}H_{4} ;$$

$$H_{12} = \frac{6}{L^{2}}H_{7} - \frac{4}{L^{3}}H_{8}, \quad H_{13} = 2U\left(\frac{6}{L^{2}}H_{2} - \frac{6}{L^{3}}H_{3}\right) ; \quad H_{14} = 2U\left(\frac{12}{L^{2}}H_{6} - \frac{12}{L^{3}}H_{7}\right)$$

$$H_{15} = U^{2}\left(\frac{6}{L^{2}}H_{1} - \frac{12}{L^{3}}H_{2}\right) ; \quad H_{16} = U^{2}\left(\frac{12}{L^{2}}H_{5} - \frac{24}{L^{3}}H_{6}\right)$$

$$(1.45)$$

Equation (1.43) is the transformed equation governing the model of double uniform Rayleigh beams resting on a constant elastic foundation. Two special cases of equation (1.43) can be considered namely moving force and moving mass models but moving force model had been considered in S.O.Ajibola.(2014).sequel to that moving mass case is hereby considered in this work and their results shall be compared.

The Clamped-Clamped Moving Mass Problem

If the mass of the moving load is commensurable with that of the structure, the inertia effect of the moving mass is not negligible. Thus, $\varepsilon_0 \neq 0$ and the solution of the entire equation (1.46) is desired. Using Strubles asymptotic technique after simplifications and rearrangements, we obtain;

$$\begin{split} \overline{Z}_{tt} \Big(m, t \Big) + \gamma_{mf}^2 \, \overline{Z} \Big(m, t \Big) &= \mathrm{H}_{28} \sin \frac{\lambda_m u t}{L} + \mathrm{H}_{29} \cos \frac{\lambda_m u t}{L} + \mathrm{H}_{30} \sinh \frac{\lambda_m u t}{L} + \mathrm{H}_{31} \cosh \frac{\lambda_m u t}{L} \\ \mathrm{H}_{32} \sin \Omega t + \mathrm{H}_{33} \cos \Omega t + \mathrm{H}_{34} e^{-\beta t} \sin \Omega t + \mathrm{H}_{35} e^{-\beta t} \cos \Omega t + \mathrm{H}_{36} \frac{n \pi u t}{L} \sin \Omega \\ \mathrm{H}_{37} \cos \frac{n \pi u t}{L} \cos \Omega t + \mathrm{H}_{38} e^{-\beta t} \frac{n \pi u t}{L} \sin \Omega t + \mathrm{H}_{39} e^{-\beta t} \cos \frac{n \pi u t}{L} \cos \Omega t + \mathrm{H}_{40} \cos \frac{n \pi u t}{L} \sin \frac{\lambda_m u t}{L} \\ \mathrm{H}_{41} \cos \frac{n \pi u t}{L} \cos \frac{\lambda_m u t}{L} + \mathrm{H}_{42} \cos \frac{n \pi u t}{L} \sinh \frac{\lambda_m u t}{L} + \mathrm{H}_{43} \cos \frac{n \pi u t}{L} \cosh \frac{\lambda_m u t}{L} \\ \mathrm{where} : \quad P_{0R}^* = P \bigg[1 - \lambda \bigg(S_2^* (m, m) + 2 \sum_{n=1}^{\infty} \cos \frac{n \pi u t}{L} S_{2C}^* (m, m, n) \bigg) \bigg] \quad \mathrm{H}_{28} = \mathrm{P}_{0R}^* \,, \quad \mathrm{H}_{29} = \mathrm{P}_{0R}^* \mathrm{A}_m \,, \\ \mathrm{H}_{30} = \mathrm{P}_{0R}^* \mathrm{B}_m \,, \qquad \mathrm{H}_{31} = \mathrm{P}_{0R}^* C_m \,; \quad \mathrm{H}_{32} = \bigg[\mathrm{H}_{17} + \lambda \Big(\mathrm{H}_{20} - \mathrm{H}_{17} S_2^* (m, m) \Big) \bigg] \,, \quad \mathrm{H}_{33} = \lambda \mathrm{H}_{21} \,; \\ \mathrm{H}_{34} = - \bigg[\mathrm{H}_{18} + \lambda \Big(\mathrm{H}_{22} - \mathrm{H}_{18} S_2^* (m, m) \Big) \bigg] \,, \quad \mathrm{H}_{35} = - \bigg[\mathrm{H}_{19} + \lambda \Big(\mathrm{H}_{23} - \mathrm{H}_{19} S_2^* (m, m) \Big) \bigg] \,, \quad \mathrm{H}_{36} = -\lambda \sum_{n=1}^{\infty} \bigg[\mathrm{H}_{24} - 2 \mathrm{H}_{17} S_{2C}^* (m, m, n) \bigg] \,, \quad \mathrm{H}_{37} = -\lambda \mathrm{H}_{25} \,, \\ \mathrm{H}_{38} = -\lambda \sum_{n=1}^{\infty} \Big(\mathrm{H}_{26} - 2 \mathrm{H}_{18} S_{2C}^* (m, m, n) \Big) \,, \quad \mathrm{H}_{36} = -\lambda \sum_{n=1}^{\infty} \bigg[\mathrm{H}_{24} - 2 \mathrm{H}_{17} S_{2C}^* (m, m, n) \bigg] \,, \quad \mathrm{H}_{37} = -\lambda \mathrm{H}_{25} \,, \\ \mathrm{H}_{38} = -\lambda \sum_{n=1}^{\infty} \bigg[\mathrm{H}_{26} - 2 \mathrm{H}_{18} S_{2C}^* (m, m, n) \bigg] \,, \quad \mathrm{H}_{37} = -\lambda \mathrm{H}_{25} \,, \\ \mathrm{H}_{38} = -\lambda \sum_{n=1}^{\infty} \bigg[\mathrm{H}_{26} - 2 \mathrm{H}_{18} S_{2C}^* (m, m, n) \bigg] \,, \quad \mathrm{H}_{38} = -\lambda \sum_{n=1}^{\infty} \bigg[\mathrm{H}_{26} - 2 \mathrm{H}_{18} S_{2C}^* (m, m, n) \bigg] \,, \quad \mathrm{H}_{38} = -\lambda \sum_{n=1}^{\infty} \bigg[\mathrm{H}_{26} - 2 \mathrm{H}_{18} S_{2C}^* (m, m, n) \bigg] \,, \quad \mathrm{H}_{38} = -\lambda \sum_{n=1}^{\infty} \bigg[\mathrm{H}_{38} + \mathrm{H}_{38} \left[\mathrm{H}_{38} + \mathrm{H}_{38} \right] \,. \quad \mathrm{H}_{38} + \mathrm{H}_{$$

$$\begin{split} \mathbf{H}_{39} &= -\lambda \sum_{n=1}^{\infty} \left(\mathbf{H}_{27} - 2\mathbf{H}_{19} S_{2C}^{*} \left(m, m, n \right) \right), \quad \mathbf{H}_{40} = -2\lambda \mathbf{P} \sum_{n=1}^{\infty} S_{2C}^{*} \left(m, m, n \right), \\ \mathbf{H}_{41} &= -2\lambda \mathbf{P} \mathbf{A}_{m} \sum_{n=1}^{\infty} S_{2C}^{*} \left(m, m, n \right), \\ \mathbf{H}_{42} &= -2\lambda \mathbf{P} \mathbf{B}_{m} S_{2c}^{*} \left(m, m, n \right) \end{split} \quad \text{and} \quad \\ \mathbf{H}_{43} &= -2\lambda \mathbf{P} C_{m} \sum_{n=1}^{\infty} S_{2c}^{*} \left(m, m, n \right) \end{split}$$

To obtain the solution of equation (1.43), it is subjected to Laplace transform in conjunction with the initial conditions, after some simplifications and rearrangements, we obtain

$$\begin{split} \overline{Z}(m,t) &= A_{29} Sin \gamma_{mf} t + A_{30} Sin Z_{0} t + A_{31} Cos Z_{0} t + A_{32} Sinh Z_{0} t + A_{33} Cosh Z_{0} t \\ &+ A_{34} Sin \Omega t + A_{35} Cos \Omega t + A_{36} Cos \gamma_{mf} t + A_{37} Sin Z_{3} t + A_{38} Sin Z_{4} t + A_{39} Cos Z_{3} t \\ &+ A_{40} Cos Z_{4} t + A_{41} Sin Z_{7} t + A_{42} Sin Z_{8} t + A_{43} Cos Z_{7} t + A_{44} Cos Z_{8} t + A_{45} e^{-\beta t} Sin \Omega t \\ &+ A_{46} e^{\beta t} Cos \Omega t + A_{47} e^{-\beta t} Sin Z_{3} t + A_{48} e^{-\beta t} Cos Z_{3} t \\ &+ A_{49} e^{\beta t} Sin Z_{4} t + A_{50} e^{-\beta t} Cos Z_{4} t + A_{51} Cos Z_{2} t Cosh t \\ &+ A_{52} Cos Z_{2} t Sinh t + A_{53} Sin Z_{2} t Sinh t + A_{54} Sin Z_{2} t Cosh t \,. \end{split}$$

Where

$$\begin{split} A_{29} &= \left[\frac{-H_{28}Z_0}{(y_{nf}^2 - Z_0^2)y_{nf}} - \frac{H_{30}Z_0}{(y_{nf}^2 + Z_0^2)y_{nf}} - \frac{H_{32}\Omega}{(y_{nf}^2 - \Omega^2)^2y_{nf}} - \frac{H_{36}Z_3}{2y_{nf}} y_{nf}^2 - Z_3^2 \right) + \frac{H_{36}Z_4}{2y_{nf}} (y_{nf}^2 - Z_4^2) \\ &+ \frac{(y_{nf}^2 - Z_3^2 + \beta^2)H_{38} + 2(y_{nf}^2 + \beta^2)^2 - 4\gamma_{nf}^2 Z_3^2}{2[(y_{nf}^2 + Z_3^2 + \beta^2)^2 - 4\gamma_{nf}^2 Z_3^2]} - \frac{\gamma_{nf}(y_{nf}^2 - Z_4^2 + \beta^2)H_{38} + (y_{nf}^2 + \beta^2 + Z_4^2)H_{39}}{2y_{nf}(y_{nf}^2 + Z_3^2 + \beta^2)^2 - 4\gamma_{nf}^2 Z_3^2} - \frac{\gamma_{nf}(y_{nf}^2 - Z_4^2 + \beta^2)H_{38} + (y_{nf}^2 + \beta^2 + Z_4^2)H_{39}}{2\gamma_{nf}(y_{nf}^2 - Z_1^2)} + \frac{H_{41}Z_8}{2(y_{nf}^2 - Z_8^2)} + \frac{(y_{nf}^2 + Z_2^2 + 1)(H_{45} - H_{44})}{\gamma_{nf}(y_{nf}^2 + Z_2^2 + 1)^2 - 4\gamma_{nf}^2 Z_2^2} + \frac{\eta_2}{\gamma_{nf}} \right] \\ A_{30} &= H_{28}/(y_{nf}^2 - Z_0^2)A_{31} = H_{29}/(y_{nf}^2 - Z_0^2); A_{32} = H_{30}/(y_{nf}^2 - Z_0^2)A_{33} = H_{31}/(y_{nf}^2 - Z_0^2) \\ A_{34} &= H_{32}/(y_{nf}^2 - \Omega^2)A_{35} = H_{33}/(y_{nf}^2 - \Omega^2); A_{36} = \left[\frac{-H_{29}}{(y_{nf}^2 - Z_0^2)} - \frac{H_{31}}{(y_{nf}^2 + Z_0^2)} - \frac{H_{33}}{y_{nf}^2 - \Omega^2} \right] \\ &+ \frac{2\Omega\beta H_{34} - (y_{nf}^2 - \Omega^2 + \beta^2)H_{35}}{(y_{nf}^2 + 2^2)^2 - 4\gamma_{nf}^2 Z_0^2}; \frac{2(y_{nf}^2 - Z_3^2)}{2(y_{nf}^2 - Z_0^2)} - \frac{H_{37}}{2(y_{nf}^2 - Z_0^2)} - \frac{2Z_3\beta H_{38} - (y_{nf}^2 - Z_3^2 + \beta^2)H_{39}}{2(y_{nf}^2 + Z_3^2 + \beta^2)^2 - 4\gamma_{nf}^2 Z_0^2} \right] \\ &+ \frac{2Z_4\beta H_{38} - (y_{nf}^2 - Z_4^2 + \beta^2)H_{39}}{2(y_{nf}^2 - Z_3^2)} - \frac{H_{41}}{2(y_{nf}^2 - Z_3^2)} - \frac{H_{41}}{2(y_{nf}^2 - Z_3^2)} - \frac{2Z_3\beta H_{38} - (y_{nf}^2 - Z_3^2 + \beta^2)H_{39}}{2(y_{nf}^2 - Z_3^2)} - \frac{H_{37}}{2(y_{nf}^2 - Z_3^2)} - \frac{H_{37}}{2(y_{nf}^$$

$$A_{51} = \frac{H_{43}(\gamma_{mf}^{2} - Z_{2}^{2} + 1)}{\left[(\gamma_{mf}^{2} + Z_{2}^{2} + 1)^{2} - 4\gamma_{mf}^{2} Z_{2}^{2}\right]}; A_{52} = \frac{H_{42}(\gamma_{mf}^{2} - Z_{2}^{2} + 1)}{\left[(\gamma_{mf}^{2} + Z_{2}^{2} + 1)^{2} - 4\gamma_{mf}^{2} Z_{2}^{2}\right]}$$

$$A_{53} = \frac{2H_{43}Z_{2}}{\left[(\gamma_{mf}^{2} + Z_{2}^{2} + 1)^{2} - 4\gamma_{mf}^{2} Z_{2}^{2}\right]} \text{ and } A_{54} = \frac{2H_{42}Z_{2}}{\left[(\gamma_{mf}^{2} + Z_{2}^{2} + 1)^{2} - 4\gamma_{mf}^{2} Z_{2}^{2}\right]}$$

$$(1.49)$$

Equation (1.48) is then inverted to obtain

$$\overline{Z}(x,t) = \frac{2}{L} \sum_{m=1}^{\infty} \overline{Z}(m,t) \left[\cosh \frac{\lambda_m x}{L} - \cos \frac{\lambda_m x}{L} - \sigma_m \left(\sinh \frac{\lambda_m x}{L} - \sin \frac{\lambda_m x}{L} \right) \right]$$

Thus

$$U(x,t) = \overline{Z}(x,t) + \left(1 - 3\left(\frac{x}{L}\right)^2 + 2\left(\frac{x}{L}\right)^3\right) \sin\Omega t + \left(3\left(\frac{x}{L}\right)^2 - 2\left(\frac{x}{L}\right)^3\right) e^{-\beta t} \sin\Omega t \tag{1.50}$$

Equation (1.50) is the transverse response of a Rayleigh beam under the action of a moving mass whose two clamped edges are constrained to undergo displacements which vary with time.

Numerical Calculation and Discussion of the Results Again, to illustrate the analytical results, the uniform Rayleigh

beam of length L=12.192m is considered, the load velocity u = 8.123 and $E=2.109\times10^9\,kg/m$. The values of the foundation moduli K varied between 0 and 400000 and for fixed values of rotatory inertia r=1.The traverse deflections of the uniform Rayleigh beam are calculated and plotted against time for values of rotatory inertia and foundation stiffness K. Fig.1, Shows the transverse displacement response of clamped-clamped moving mass of double uniform Rayleigh

time for values of rotatory inertia and foundation stiffness K. Fig.1, Shows the transverse displacement response of clamped-clamped moving mass of double uniform Rayleigh beams moving with variable velocities for various values of axial force N and fixed value of foundation moduli K =40000. From the graph it shows that the response amplitude decreases as the values of the axial force N increases. More so, fig.2 shows that the traction amplitude of the clamped-clamped

moving mass of double uniform Rayleigh beam moving with

-600000

-800000

-1000000

variable velocities for various values of foundation moduli K when the axial force is fixed at N=20000. It is clearly seen from the graph that the traction amplitude reduces as the values of the foundation K increases. Fig 3 Shows the deflection amplitude for clamped-clamped uniform Rayleigh beam under the action of moving mass for various values of rotatory inertia and for fixed value of axial force N=200000 and for fixed value of foundation modulus K=200000. it was found out that as the values of roatory inertia increases the deflection profile reduces.fig.4 shows the comparison of the moving force and moving mass clamped-clamped uniform Rayleigh beams moving with variable velocities for fixed value of foundation moduli K and axial force N respectively. However, it shows that the response amplitudes of moving force S.O.Ajibola (2014) is lower than that of the moving

mass.

Consequently, going by this result it confirmed that moving force problem cannot be a good approximation to a moving

mass problem rather it is tragic.

1000000 800000 600000 400000 U(L/2,t) 0 0 -200000 -400000 -400000

Fig 1: transverse displacement response of clamped-clamped moving mass of uniform beam for various values of axial force N and fixed value of foundation moduli K=40000

Time(t)

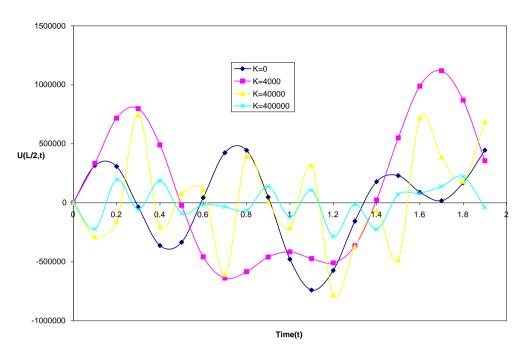


Fig 2: Traction Amplitude of the clamped-clamped moving mass double uniform beam for various values of foundation moduli K and for fixed value of axial force N=20000

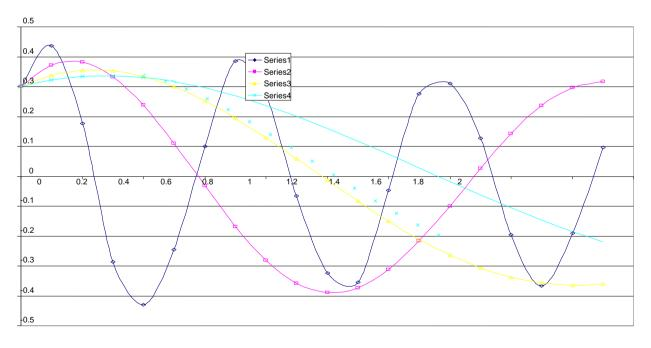


Fig 3 Traction Amplitude of clamped-clamped uniform Rayleigh beam under the action of moving mass for various values of rotatory inertia R and for fixed value of foundation modulus K=400000 and for fixed axial force N=400000.

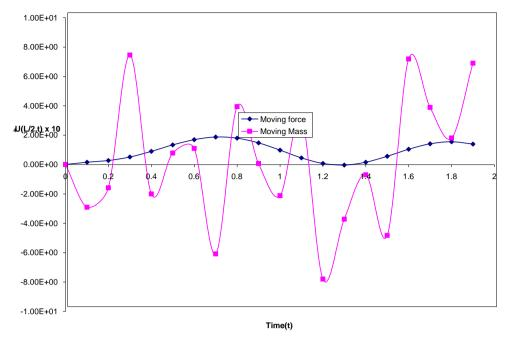


Fig 4: Comparison of the Moving force and Moving mass of the clamped-clamped double uniform beam for fixed values of axial force N and foundation moduli K

References

Ajibola SO 2009. Dynamic analysis under moving concentrated loads of Rayleigh beam with time dependent boundary conditions. Federal University of Technology Akure (FUTA) Ondo State Ph.D Thesis.

Ajibola SO 2011. Transverse Displacement of Clamped-Clamped non-uniform Rayleigh beam under moving concentrated masses resting on a constant Elastic foundation. J. Nig. Assoc. Maths. Phy., 18(1).

Ajibola SO 2014. Dynamic response of double Rayleigh uniform beams systems clamped at both ends under moving concentrated loads with classical boundry condition. The Int. J. Sci. & Technoledge. The IJST Journal, II(VII): 334.

Ajibola SO 2014. Vibration of uniform rayleigh beam clamped-clamped carrying concentrated masses undergoing traction. *The Int. J. Sci & Technoledge* (IJST), 11(VI)

Gbadeyan JA & Oni ST 1995. Dynamic behaviour of beams and rectangular plates under moving loads. *Journal of Sound and Vibrations*, 182(5): 677-695.

Gbadeyan JA & Agboola OO 2012. Dynamic behavior of a double Rayleigh beams system due to uniform partially distributed moving load. J. Appl. Sci. & Res., 8(1): 571-581.

Mindlin RD & Goodman LE 1950. Beam vibrations with time-dependent boundary conditions. Journal of Applied Mechanics, 17. Pp377-380.

Omer Civalek & Aitung Yauas 2006. Large deflection static analysis of rectangular plates on two parameter elastic foundations. *Int. J. Sci. & Techn.*, 1(1): 43-50.

Oni ST & Ajibola SO 2009. Dynamical analysis under moving concentrated loads of Rayleigh beams with time-dependent boundary conditions: *J. Engr. Res.*, 14(4).

Oni ST & Awodola T 2003. Vibrations under a moving load of a non-Rayleigh beam on variable elastic foundation. *J. Nig. Assoc. Math. Phy.*,7: 191-206.

Oni ST & Omolofe B 2005. Dynamic analysis of prestressed elastic beam with general boundary conditions under moving loads traveling at varying velocities. *Journal of Engineering and Engineering Tech, FUTA*, 4(1): 55-74.

Oni ST 1991. On the dynamic response of elastic structures to moving multi-mass systems Ph.D Thesis, University of Ilorin, Ilorin, Nigeria

Savin E 2001. Dynamics amplification factor and response spectrum for the evaluation of vibrations of beams under successive moving loads. *Journal of Sound and Vibrations* 248(2): 267-288.

Stanisic E & Montgomeny 1974. On a theory concerning the dynamical behaviour of structures carrying moving masses. *Ing. Archiv*, 43: 295-305.